

**Open Peer Review on Qeios** 

# The Quantum Character of Perception: The Probabilistic and Reversible Thermodynamic Cycle can Produce Spin-like Attitudes, Thinking, and Behavior

#### Eva Deli<sup>1</sup>

1 University of Debrecen

Funding: No specific funding was received for this work.

Potential competing interests: No potential competing interests to declare.

#### **Abstract**

One of the most puzzling questions in neuroscience is the nature of emotions and their role in consciousness. The sensory system's energy/information exchange revolves around a stable resting state; therefore, perception represents a closed thermodynamic cycle and can be modeled via the reversible Carnot engine. The brain's significant energy investment in maintaining the resting state indicates its essential role as the ground state of consciousness, the source of our sense of self. Perception forms either an endothermic or exothermic cycle. The first represents high entropy resting state with irreversible activations, generating novelty and intellect; it is energetically analog to the fermionic upspin. However, exothermic physical processes give rise to time's arrow and loss of work capacity; reversible low entropy activations lead to past focus, regret, and remorse. The energy-weak condition is the psychological spin-down state. The reversible thermodynamic cycle, a classical system, takes on quantum characteristics and gives rise to a psychological spin. The quantum and classical natures represent a particle-like duality between continuous and discrete states explained by the fermionic hypothesis. Therefore, emotions are the brain's homeostatic master regulators. They maintain particle-like stability manifested by cognitive comfort by utilizing physiological and hormonal regulation.

#### Eva Deli

The University of Debrecen, Department of Anatomy, Histology, and Embryology <a href="mailto:Eva.kdeli@gmail.com">Eva.kdeli@gmail.com</a>

#### **Highlights**

Energy information exchange with the environment is based on the resting-state Perception is a reversible thermodynamic cycle representing psychological spin High entropy and irreversible activations form up spin, inspiring future orientation Low entropy with reversible activations and past focus acts as a down spin



Emotions are cognitive master regulators, the fundamental forces of motivation

**Keywords:** Quantum cognition, spinor, psychological spin, thermodynamics, positive psychology, emotion regulation.

Social temperature or arousal: Like temperature, which indexes internal energy, social temperature measures the intensity of emotions, arousal (Escobar et al., 2021; O'Neill & Schoth, 2022: Deli and Kisvarday, 2020; Deli et al., 2021). For example, low arousal stabilizes focus, but high arousal causes oscillating information processing, leading to erratic and arbitrary behavior. The physiological signals of high social temperature are increased breath, heart rate, skin conductance, hot or cold chills, shouting, aggravation, aggression, and risky behavior.

### Introduction

"Who would believe that so small a space could contain the images of the whole universe?" — LEONARDO DA VINCI

The relationship between cognition and physics has deep philosophical and scientific roots. Sensory abilities lend environmental insights even to the most primitive animals. For example, visual projections onto the optic nerve produce a holographic memory representation (Tomasi et al., 2017), which remains stable despite the constantly changing environment (Makey et al., 2019), allowing past experiences to inform present behavior and response. Therefore, memory and learning (Dabaghian, 2019) engender a stable temporal orientation (Fingelkurts & Fingelkurts, 2014; Herzog et al., 2020).

Material systems follow trajectories that have the least action when moving in space. In biological systems, predictive behavior optimizes action performance. For example, a precise computation adjusts muscle strength throughout the execution of the simplest movements, such as negotiating a cup's path to the lips.

The neural system is a memory-based predictive system. Despite our experience being primarily spatial, we think in temporal relationships, the future, and the past. Therefore, cognitive computation is an optimization based on memories and goals (food and security), analog to temporal least action (Deli, 2020a; Wissner-Gross/Freer, 2013). Moreover, the endothermic cycle increases future freedom of action, manifested as cognitive flexibility, associative representations, and creativity.

Spontaneous meaning generation and abstract task structure representations (Witkowski et al., 2022), a fundamental character of intellect, are based on the organizing principle of space (Singer, 2021; Deli et al., 2018; Tsao et al.,



2018). Cognitive experience feeds on sensory information, reflecting spatial relationships. The experience of gravity lends itself to mental abstraction, projecting physical qualities, such as weight, size, and others, into mental concepts. For example, difficulties and misery impose a psychological heaviness, stress manifests pressure, and happiness and joy are light and airy.

As the settling of chaotic matter, mental chaos can resolve into cognitive order. In turn, mental balance represents a symmetric and stable condition inspired by understanding physical balance. Further, sequential thought steps resembling a chain link are considered logical. Finally, because we see further from higher ground, "standing on the shoulder of giants" implies the predecessors' contribution to current thought. However, attraction is an example borrowed from the understanding of electromagnetism.

Therefore, cognition utilizes the insights of the organizing principles of space to formulate mental concepts and understanding.

Human decision-making and behavior show quantum mechanics. For example, the brain's ability for parallel and ultrafast evaluation of the relations between probabilistic variables resembles quantum systems. Superposition, interference, and entanglement can emerge from the brain's classical sensory cycle; context clues can dramatically modify what we hear, see, or perceive (Xu & Schwarz, 2017). As "quantum" resists classical description, context turns the potentials of the memory and perception into actual properties (Dennett, 2018), discrete thoughts, and decisions. Cognition shows a point-like (discrete) or wavelike character, i.e., complementarity.

In economics, a simple spin model can explain market frictions and herding behavior (Fotouhi & Rabbat, 2013; Kristoufek & Vosvrda, 2018; Krause & Bornholdt, 2013). Moreover, a modification of the above idea, the so-called Ising model, can account for decision-making in social and business situations (Sîrbu et al., 2017; León-Medina, 2019; Li & Dankowicz, 2018; Ishii & Kawahata, 2018; Zha et al., 2021; Vázquez et al., 2020; Salehi & Taghiyareh, 2019).

Nevertheless, the brain is a classical system. Recent investigations have shown that stimulus and its response form a closed and reversible thermodynamic cycle in discrete processing centering on the resting state (Deli and Kisvarday, 2020; Deli et al., 2021, 2022), operating between two information-density reservoirs (Fry, 2017; Deli et al., 2018). Therefore, thermodynamics, which can predict the behavior of systems with large numbers of particles in so many fields, might explain the emergence and nature of intellect. We will investigate how the thermodynamic cycle of perception, a classical system, can give rise to a quantum process.

# Mental Homeostasis

The physical world obeys the laws of thermodynamics, but life secures a low entropy internal stability against external conditions. Homeostasis seems to be a fundamental requirement of life from the lowest to the highest level. Cells keep their internal structure, pH, salt concentration, and membrane potential constant. In vertebrates, the heart and the kidneys keep the body's internal parameters within a very tight range. In mammals and birds, the brain is a central



regulator responsible for thought, memory, emotion, touch, motor skills, vision, breathing, temperature, hunger, and bodily processes.

Neuronal processes also transpire on many scales, forming power-law distributions (Stringer et al., 2019). For example, functional magnetic resonance imaging reflects microscopic membrane potential and neurotransmitter fluctuations in large-scale signals. Although stimulus rapidly collapses the high-dimensional resting state into a lower-dimensional substrate (Bányai et al., 2019; Singer, 2021), a tightly controlled emotional integration (Rosenzweig et al., 2009; Tomasi, 2013) always restores the resting, neutral position (Northoff, & Tumati, 2019; Schoeller & Perlovsky, 2016).

Therefore, the stability of cognitive function lies in the resting state. First, the resting state's non-computable, subjective, and often ungovernable thought processes enable a subjective, transcendental, and privileged first-person experience (Kolvoort et al., 2020). Second, it personifies the sense of self (Wolff et al., 2019), i.e., a mental comfort point. Third, the cognitive ground state ensures a mental constancy from birth to death. Furthermore, the correlation structure is susceptible to experience and learning-dependent modifications throughout life.

Endothermy is under thermodynamic control (Seebacher, 2020). The deep interconnectivity of emotion and temperature regulatory pathways in the ventral striatum (VS) and middle insula (MI) (Grigg et al., 2021; Kataoka et al., 2020 Inagaki & Eisenberger, 2013; Inagaki et al., 2019) indicates their shared origin in energy regulation (Deli and Kisvarday, 2020). In high-stakes situations and moral dilemmas, emotions may completely rule thinking (Babaev et al., 2018; Bechler et al., 2019).

The autonomic stress pathway connects the corticolimbic stress circuits to the hypothalamus (Kataoka et al., 2020). It activates the sweat glands and controls blood pressure and blood vessel dilation to the muscles, the so-called "fight-or-flight" reaction (Fadok et al., 2017). Physiological changes, such as shivering when stressed, perspiring when afraid, and blushing when confused, often serve emotional purposes. Parental care behaviors are also predicated on thermoregulation (Farmer, 2020).

Cortical fluctuations reflect the priors in the network architecture, stored in the anatomical layout and the synaptic weights of recurrent synaptic connections (Singer, 2021). Like the specific range of endothermic body temperature, emotion regulation keeps cognitive comfort within an individually, culturally prescribed range, immensely influencing our physiology (Ellard et al., 2017). Inversely, our physiology and electric brain stimulation have a remarkable ability to regulate emotions (Caruana et al., 2018), indicating their energy nature. The powerful ability to regulate physiological functions indicates that mental balance, supported by emotions, sits at the top of the homeostatic hierarchy.

# **Quantum Cognition**

Various physics frameworks can explain enigmas in cognitive sciences (Deli, 2015; Deli, 2020a,b; Goldenberg et al., 2018; Jiang et al., 2016; Khrennikov, 2015; Peters & Kashima, 2015). Prime example is quantum cognition, based on the idea that chaotic and noisy brain activations give rise to characteristics similar to quantum systems (Table I). For example,



complementarity in sequential psychological measures implies that the context generated by the first measure can influence subsequent ones, producing order effects (Hopkins et al., 1997). Furthermore, the superposed psychological states cannot be defined precisely; instead, all possible values within the superposition have some potential for expression (Busemeyer and Wang, 2015).

Analogous to the Born rule, which expresses the probability density of finding a particle at a given point, the medial prefrontal cortex (PFC) efficiently represents hierarchically related choice-outcome associations (Witkowski et al., 2022), corresponding to the "position" of latent association. Cortical fluctuations can anticipate events and the consequences of actions (Hughes et al., 2013; Kok et al., 2017), such as the global coordination of muscle tone by the evoked potential in motor cortices (Uithol and Schurger, 2016). Like waves on a pond, thoughts move with considerable liberty; they are challenging to govern and almost impossible to retrace. They emerge from the brain's wavelike electric activities (Basieva et al., 2019; Chang et al., 2019), representing the neural underpinning of response (Friston et al., 2020). The wavelike, fluctuating mental content formulates a probability function.

Unlike classical systems, quantum systems are probabilistic, lacking the ability to predict the actual outcome of a measurement. Similarly, decision-making and social behaviors are probabilistic, based on the squares of the probability amplitudes (Landé, 1971; Lubashevsky, 2018; Luck et al., 2021; Selesnick & Piccinini, 2018). Superposition between network nodes bears similarities to the simultaneous and probabilistic spontaneous activity priors' evaluation (Singer, 2021). Like quantum mechanics, the mental history and current state are just as crucial in determining the quality of neuronal activation as the stimulus itself (Piscopo et al., 2018). Thus, in analogy to the Shannon understanding of entropy, the stimulus's information value and the degree and quality of comprehension depend on the observer (Tomasi et al., 2017).

Quantum mechanics also shows that decoherence changes the wave function, leading to discrete and quantized energy transformations. Similarly, beliefs, decisions, and cognitive change represent discrete conditions (Libet, 1983, 1985; McCraty and Atkinson, 2014) (Table I). Recent work confirms our hypothesis that discrete conscious percepts alternate with substantial periods of continuous unconscious processing (Herzog et al., 2020). Now we turn to the consequences of quantum cognition.

# Mental Unity

The mind, representing the smallest unit of intellect, is only meaningful in its unity (Deli, 2020b). Conscious perception is never fractured (Bayne, 2009); ambiguity forces a non-deterministic, quantum-like fluctuation between two possibilities, concepts, or economic decisions (Fioretti et al., 2022). For example, two different images presented to the two eyes (Alais & Blake, 2004; Tong et al., 2006) or two different smells registered by the two nostrils (Zhou & Chen, 2009) do not form averages in perception but trigger a quantum-like fluctuation between the two possibilities.

Stimulus rapidly collapses the high-dimensional resting state into a lower-dimensional one (Bányai et al., 2019; Singer, 2021). Sensory activation evokes involuntary potentials and electric flows in primary sensory regions, forming



spatiotemporal symmetry vis-à-vis the brain's resting modules (Bastos et al., 2015), which orients consciousness in time (Huang et al., 2020). Oscillations cross successive regulatory layers on their way to associative regions, but response restores the brain's resting state in a discrete energy processing. The brain's global regulation equilibrates its energy/information balance while gradually evolving personal experiences, memories, and expectations of the moment.

The limited work produced by one cycle turns mental evolution into a stepwise process, giving rise to discrete understanding and beliefs, which supports self-consciousness' "quantized" character. For example, the evoked cycle discretizes the wave function, analogous to the particle's wave function in a "box."

$$E = \hbar \omega = \frac{\hbar^2 k^2}{2m}$$

where k is the wavenumber and  $\omega$  is the angular frequency,  $\hbar$  is the reduced Planck constant, and m is the mass or emotional weight. The total probability density of finding the meaning during the cycle somewhere between the subsequent resting states (B) is one. Therefore,

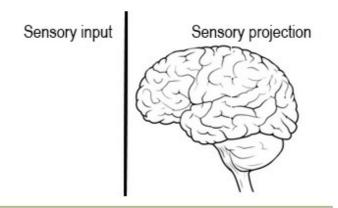
$$\int_0^B |\Psi(t)|^2 dx = 1$$

where  $\Psi$  is the wave function and is the mental location of a thought

The brain's identification with the body forms the basis of homeostatic self-regulation (Criscuolo et al., 2022; Guterstam, 2015). The sense of self, such as self-identification, self-location, and temporal continuity, feeds on exteroceptive and interoceptive bodily signals (Herzog et al., 2020; Park & Blanke, 2019). Continuous and bidirectional body–brain states with a hierarchical but flexible functional organization formulate a dynamic interactive system that includes perception and response (Criscuolo et al., 2022). The interference between bottom-up and top-down processes (Prentner, 2019) generates unified first-person perception (reviewed by Chen and Spence, 2017) even from diverse, confusing, or chaotic information. The decision turns all other options irrelevant, making unity a fundamental feature of consciousness and intellect (Bayne, 2009), satisfying the fermionic mind hypothesis (Deli, 2020a,b).

As bodily changes affect the brain and, inversely, emotions impact the body (Nashiro et al., 2022)a sense of brain-body unity or oneness emerges (Criscuolo et al., 2022). Because emotions are deeply enmeshed in the brain's energy regulation processes, they have immense potential to trigger behavioral, hormonal, and bodily changes to maintain the constancy of the resting state. Emotions ensure self-identification and the constancy of the self, signaling personal guidance. Identification with our emotions can lead to adverse outcomes in interpersonal relationships (e.g., during anger or rage). Therefore, emotions serve as a master regulator, with the ability to adjust physiology and maintain optimal conditions.





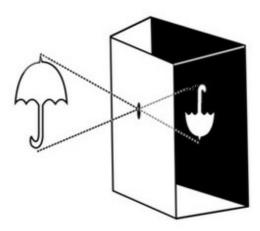


Figure 1. Representation of the brain as a closed system Sensory processing is the basis of intellect. Inputted information generates a representation (top) like a pinhole camera (bottom), e.g., the camera projects a small, upside-down image of a lit scene onto a back wall. Similarly, sensory input is projected upside down onto the cortical surface.

Table I. Analysis of quantum cognition in comparison to fermionic characteristics



Quantum mechanics		Classical behavior
Fermions	Quantum cognition	Decisions and beliefs
Wave function	The brain's thermodynamic cycle	The neuronal connection map
Spin (antisymmetric wave functions)	The opposite directions of the Carnot cycle represent spin-like states	Does not apply
Pauli exclusion principle	Stress triggers critical tendency and aggravation, analog to down spin.	Does not apply
Complementarity: the context generated by the first measure can influence responses to the next one	Complementary questions need to be examined sequentially, and the answer to the first question produces a context that changes the response to the next one.	Classical probability
In free regimes, energy is continuous and quantum-like	Thinking is probabilistic, fluid, continuous, and unpredictable	Predictable and well-defined
Reversible	Reversible	Irreversible
The high dimensional wave function, wave-particle duality	High-dimensional activations collapse into discrete decisions	Predictive
Heisenberg uncertainty principle	Individual action is probabilistic	Group behavior is predictable



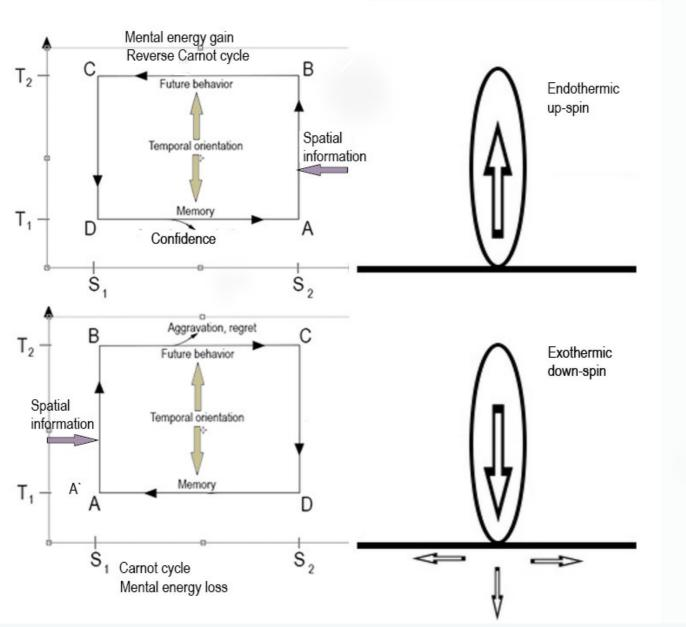


Figure 1. The thermodynamic origin of spin. Sensory interaction with the environment triggers the evoked cycle. Its energy production represents spin (left). The endothermic reversed Carnot cycle absorbs energy from the environment to enhance mental energy. It forms up spin (top), whereas the exothermic (Carnot) cycle parallels down spin (bottom). Conversely, the Carnot cycle degrades mental energy by radiating heat toward the environment (drawn after Deli and Kisvarday, 2020).

# Discussion

The thermodynamic foundation of emotion-temperature relation

The brain partakes in the energy/information cycle of the physical world via the sensory system. While exothermic processes dump entropy and energy into the environment, endothermic systems reduce entropy and require energy to



operate. An intelligent process acquires information  $X = \{x_1, x_2, ..., x_m\}$  and formulates decisions  $Y = \{y_1, y_2, ..., y_q\}$  via complex metabolic feedback networks, which produce endothermic regulation (Seebacher, 2020; Grigg et al., 2021).

The midbrain's temperature regulation is a fundamental homeostatic process that keeps the core body temperature within a narrow range. Centralized primarily in the hypothalamus, it functions at the cellular, tissue, and, ultimately, organism level (Wang et al., 2016). Vasoconstriction, shivering, and non-shivering thermogenesis can elevate body temperature, whereas sweating and vasodilation prevent overheating (Madden & Morrison, 2019; Nowack et al., 2017). Because emotions and temperature share in a thermodynamic control, arousal, the "strength" or intensity of an emotional response, might be analogous to temperature (Escobar et al., 2021). For example, the autonomic nervous system, which encodes the perceived novelty and meaning of the stimulus, involuntarily regulates arousal (O'Neill & Schoth, 2022; Wang et al., 2018).

In addition, body temperature is often used as a proxy for emotional changes (e.g., Nummenmaa et al., 2014). For example, the word "hot" often associate with positively valenced and high-arousal emotions, while "cold" refers to negatively valenced and low-arousal emotions (Escobar et al., 2021). Accordingly, physiological changes can boost motivation (e.g., blushing when confused, shivering or sweating when stressed, or perspiring when afraid).

For example, sentiment contagion transfers information among people based on credibility, self-assertiveness, and other qualities (Goldenberg et al., 2017; Peters and Kashima, 2015). Therefore, a message or social media post's ability to motivate depends on the propagation probability or spontaneous transmission of kinetic or social energy via emotions and related behaviors (Zent and Zhu, 2019). Therefore, emotions, which serve as motivation, are an integral part of the general neural architecture of the brain (Kao et al., 2015).

In the words of Conant and Ashby, "every good regulator of a system must be a model of that system" (1991). The ability to produce an intelligent (i.e., dynamic and responsive) response to a stimulus requires a model of that stimulus (Singer, 2021; Witkowski et al., 2022). Learning is a continuous improvement of the fit between incoming sensory signals and available mental models or predictions (Schoeller & Perlovsky, 2016) through a thermodynamic modification of the functional synaptic connections. For example, increased functional connectivity lowers the resting entropy in the parietal cingulate cortex and amygdala (Rowe and Fitness, 2018). Reduced Nucleus accumbens default mode network connectivity improves contentment (Shukuroglou et al., 2022), supporting the relationship between information erasure and resting synaptic flexibility.

## The Thermodynamic Analysis of the Evoked Cycle

Computation theory shows that only two physical processes are possible—dissipative processes reconstruct the past, and intelligent ones control the future (Cox, 1979; Deli et al., 2021, 2022; Fry, 2017). The first ones are exothermic processes, which unpack and release accumulated energy and entropy, but endothermic cycles conserve entropy while requiring energy to operate. Therefore, exothermic cycles make endothermic possible. We will compare the entropy generation of the brain with physical systems while studying the evoked activations as exothermic and endothermic cycles.



A closed system exchanges only energy (asheat or work), not matter, with its surroundings. When the cycle repeats with constant parameters, such as entropy and temperature, it forms a Carnot engine. Likewise, the evoked activities operate between resting states with constant parameters; the brain's energetically expensive regulatory function ensures resting stability with constant parameters. Moreover, sensory processing is an energy-information exchange that turns the evoked cycle into a closed thermodynamic cycle (Northoff, 2018).

The prefrontal cortex supports flexible learning and inference by tracking the "position" over the abstracted task space of the stable neuronal map (Witkowski et al., 2022). Cognition alternates between a fluid charge flow versus thermodynamic balance, continuous unconscious processing, versus discrete conscious percepts and beliefs (Herzog et al., 2020), reminiscent of the quantum and classical divide. Therefore, analogous to the wave-particle duality, the brain's probabilistic temporal rhythms (Table I) formulate discrete processing (Herzog et al., 2020).

In information theory, Shannon entropy represents the amount of information needed to represent a random variable, roughly its surprise potential. Although Shannon entropy considers discrete random variables, and the brain's intelligent computation relies on continuous energy flow, brain entropy represents a discretization of a continuous time series. In the maximum entropy situation, the signal-to-energy ratio is very high (Zheng et al., 2022). For example, access to a significant number of neural states affords high degrees of freedom, fluid intelligence (Saxe et al., 2018; Yang et al., 2019), trust, and confidence (Ryan and Deci, 2017; Van Cappellen et al., 2018). Therefore, the brain's thermodynamic cycle is representative of the psychology of motivation.

## Psychological Spin

The Stern–Gerlach experiment observes the deflection of a beam of silver atoms traveling in an inhomogeneous magnetic field. The spin-statistics theorem and the Pauli exclusion principle (Peleg et al., 2010) explain the experiment's results as the quantized angular momentum. The particle probabilistic wave function gives rise to discrete <u>angular momentum</u>, forming up or down spin. The half-integer spin, a well-established character of fermions, dictates the atomic structure (only one electron for each possible set of quantum numbers) and the buildup of the periodic table.

Emotions' varied personal histories, cultural, and brain activity profiles (Al-Qazzaz et al., 2019; Glomb et al., 2019; Khan et al., 2017; Lin et al., 2017; Suhaimi et al., 2020; Torres et al., 2020; Zhong et al., 2019) represent only positive or negative motivation (Hesp et al., 2021; Kao et al., 2015). Therefore, emotions are the multi-dimensional representation of attitude, an instant feeling *for* or *against*, with a surprising analogy to spin.

Attitude or disposition represents the direction and magnitude of intention in an abstract vector space (Yih et al., 2018), uncovering *emotions as orientations in a Hilbert space*. Such context-dependence in decision-making contributes to the reproducibility crisis in psychology and social sciences (Basieva et al., 2019; Cervantes et al., 2018; Chang et al., 2019). Moreover, the evoked cycle's thermodynamics (Deli and Kisvarday, 2020; Deli et al., 2021, 2022; Chang et al., 2016; Pleeging et al., 2019) permit the spin's psychological interpretation as the cycle's direction.



The spin representation of information processing follows the Born rule (Born, 1926; Don et al., 2020). Let be an  $\xrightarrow{\rightarrow}$  observable vector with eigenvalue for  $\lambda_i$  an eigenvector  $\stackrel{e_i}{}$  from an orthonormal basis of eigenvectors  $\{\stackrel{e_i}{}\}$  If a system such as a brain is in state  $\psi$ , then the probability  $Pr(a = \lambda_i \mid \psi)$  that  $\lambda_i$  is observed for a equals  $|\stackrel{e_i}{}, \psi|^2$  Furthermore, let  $B \in 2^{H^4}$  i.e., is a collection of vectors that is a subset of a 4-dimensional Hilbert vector field (each vector in this Hilbert space has coordinates (x,y,z,t), t = instant in time. The Born rule for an observable is

$$Pr(x \in B \mid \psi) = \int_{B} |\psi(x)|^{2} dx$$

which is the probability that the particle x is found in region B in brain state  $\psi$ 

### The interpretation of spinor psychology

Spin is an intrinsic angular momentum that can change signs. For example, a spinor transforms to its negative when space is rotated through a complete 360° turn. Likewise, partiality (shown by prior stimulus and after-error negativity) inverts the thermodynamic cycle. The reversal is the foundation of psychological spin because it overturns the meaning of the stimulus, turns sincere words and loving caresses into cynicism and abuse (Jiang et al., 2019; Stavrova & Ehlebracht, 2019; Zhang et al., 2019), and tragedy into a farce. Thus the evoked cycle is an abstract, multi-dimensional "spin space," which turns interaction into energy loss (exothermic cycle) or energy accumulation (endothermic cycle).

The energy states of the brain operate behind conscious awareness to modulate what we see, hear and think. The irresistible power of emotions over our behavior gives rise to the belief in free will. Rewards require thalamic neurotensin production and release (Li et al., 2018a). The endothermic cycle requires attentional focus, responsibility, bravery, compassion, altruism, and love (Buckwalter, 2019; Schubert et al., 2019). However, the exothermic cycle does not require initial energy input; it comes for "free" of mental investment, which is the common notion of "free will." Therefore, the above arguments can explain the compounded nature of attitude in long-term well-being (Chang et al., 2016; Moore & Depue, 2016; Pleeging et al., 2019).

A consequence of spinor is that only one electron can exist for each state in an atom, leading to the buildup of the periodic table of the elements. Psychological spinor may originate in the brainstem proximate and distal sensory projections (Festinger, 1954; Peng and Xie, 2016; Van Berkel et al., 2015; Wang et al., 2018). In this framework, social comparisons function as the "inner eye" for reflexive consciousness (Saaty and Vargas, 2017), with higher-power individuals perceiving a more pronounced social distance from others (Magee and Smith, 2013; Maglio et al., 2013). A hierarchic organization often infuses families, social relationships (Wato et al., 2020; van Berkel et al., 2015), career paths, and achievement (Du et al., 2019; Phan et al., 2019).

Therefore, emotions are central to behavior and self-determination (Fang et al., 2018). Even in the non-verbal language of the body, emotional valence and intensity communicate something essential about a person's credibility,



popularity, and other qualities. Therefore, although emotions often remain hidden from conscious awareness, they underlie all cognitive processes and decision-making (Beall and Tracy, 2017). The involuntary nature and action-producing power of attitude are perhaps the best indications of the energy nature of emotions. Therefore, emotions represent the fundamental forces of motivation.

## The Down Spin Psychology

A Carnot cycle acts as aheat engine. It performs work by transferring entropy from a hot to a cold reservoir during a complete thermodynamic cycle. Similarly, perception forms a thermodynamic cycle, operating between two information reservoirs. Because the information value of incoming stimulus depends on experience, education, and mood, the energetic needs of perception, i.e., resting state recovery, change constantly.

We speculate that the evolutionary purpose of the Carnot cycle has been mitigating mistakes in changing life conditions. Although it is difficult to distinguish particular emotions, the difference between happy and negative emotions (such as fear, sadness, anger, and disgust) is distinct (Esghaei et al., 2022). Frequency-based binary emotion classification (positive and negative) can achieve 96.81% accuracy (Gao et al., 2022). Therefore, based on brain activation profiles, emotional valence is positive during lower frequencies and negative amid information-heavy higher frequencies (Gao et al., 2022; Hesp et al., 2021).

Although rewards require thalamic neurotensin production, punishment learning is free, without energy investment (Li et al., 2018a). However, negative emotions' cumulative effects in the frontal lobe (Gao et al., 2022) lead to remorse, anxiety, guilt, rumination (Lugo et al., 2020), and mind-wandering (Beshai et al., 2018; Laws, 2019; Ruan et al., 2020; Sedighimornani, 2019) (Figure 3). In addition, it takes persistent mental effort to alleviate the cognitive burden of the information-rich self-focus (Bechler et al., 2019; Stringer et al., 2019; Wang et al., 2021).

Likewise, high arousal causes erratic behavior, criticism, verbal attack, aggression, or physical violence due to unstable, high-frequency information processing (Lugo et al., 2020; Laws, 2019; Ruan et al., 2020; Vries, 2017). Even negative facial expressions increase arousal via the hypothalamus (Dureux et al., 2022), narrowing focus and reducing the degrees of freedom (Apazoglou et al., 2019; Rowe and Fitness, 2018; Wang et al., 2019), which corrupts neutral and positive information processing (Flechsenhar et al., 2022). Increased functional connectivity lowers the resting entropy in the parietal cingulate cortex and amygdala (Rowe and Fitness, 2018).

Higher frequencies and accompanying behaviors impose significant energy costs on the neural system (Kao et al., 2015; Saarimäki et al., 2017). As speeding reduces the engine's fuel economy, cognitive information accumulation overwhelms the neural system (Dureux et al., 2022; Gao et al., 2022). For example, glutamate accumulation during long, demanding work corrupts decision control (Wiehler et al., 2022), causing deterministic, compromised post-error behavior (Nuno-Perez et al., 2021; Inzlicht et al., 2015). Energy loss turns the focus on the past (down spin).

The long-term stress-inducing power and feeling of permanence of negative emotions were confirmed recently (Gao et al., 2022; Li et al., 2018b; Yang et al., 2018). Therefore, the exothermic low resting entropy cycle (Table II) can stabilize



through a Bayesian process by increasing stress sensitivity (Hollis et al., 2015; Picard & McEwen, 2018; Wiehler et al., 2022). Therefore, the pronounced energy needs of negative emotions turn the evoked cycle into an exothermic energy loss. Therefore, mental diseases might have a thermodynamic origin.

Table II. The thermodynamic and psychological consequences of basic emotions.			
The thermodynamic cycle of cognition	Reversed Carnot cycle – Endothermic conditions	Carnot cycle - Exothermic conditions	
Entropy	High entropy resting-state	Low entropy resting-state	
Mental state	Positive emotions, novelty	Negative emotions, repetitious thinking, aggravation, and violence	
Temporal orientation	Future orientation	Past focus	
Frequencies	Slow, information-poor oscillations	High, detail-oriented frequencies accumulate information	
Future degrees of freedom	Expanding degrees of freedom	Loss of degrees of freedom	
Thermodynamic consequences	An endothermic cycle absorbs energy and entropy from the environment.	An exothermic cycle dumps energy and entropy onto the environment.	
Consequences for the organism	Mental energy accumulation (intellect)	Mental energy degradation → insecurity, mental and immune problems, depression	

# The Consequences of the Exothermic Cognition

The typical exothermic mental degradation follows a two-step process: criticism and physical violence, insecurity, and low self-esteem, followed by hormonal disturbances, depression, or disease (Table II). Nevertheless, the trajectory of degradation can show significant individual differences. For example, mental energy loss in introverts might not produce any behavioral symptoms until mental or hormonal disturbances cause psychotic disorders or cancer.

Repeated stress exposure in rodents corrupts connectivity and reduces plasticity within the medial prefrontal cortex (PFC) to drive depressive behavior (Li et al., 2018b; Yang et al., 2018). Increased functional connectivity lowers the resting entropy in the parietal cingulate cortex and amygdala (Rowe and Fitness, 2018) in proportion to the severity of cognitive impairment (Wang, 2020). Cognitive rigidity (putamen and cerebellum) (Hua et al., 2020) corrupts temporal coherence and self-identity (Sugimura et al., 2021).

Anxiety (Stringer et al., 2019; Zanin et al., 2019) and rumination (Lugo et al., 2020) occupy significant attentional resources. For example, depression's excessive energy requirements corrupt energy regulation (Kao et al., 2015; Saarimäki et al., 2016, 2017). Corrupted energy regulation is a precursor of pathologic brain conditions (Contreras et al., 2020; Greene et al., 2019; Rowe and Fitness, 2018), mental and other health problems (Kao et al., 2015; Picard et al., 2018; Trevisiol et al., 2017). Immune dysregulation (reviewed by Morey et al., 2015, 2016) triggers stress hormones (Alhussien & Dang, 2020; Kekic et al., 2020; Koomen et al., 2020).



## The Up Spin Psychology

Life has a temporal existence. Because mistakes represent a failure to move forward, corrections require future focus (Deli et al., 2018; Deli, 2020b; Fry, 2017; Cox, 1979). In turn, future orientation is a significant factor in achievement, well-being, health behavior, risk behavior, and retirement planning (Kooij et al., 2018; Li et al., 2019).

Just as a lower rpm engine can produce more significant outputs, intelligent computation or correcting mistakes requires a mental slowing down (Ryan and Deci, 2017). Energy frugal positive emotions leave energy for attention and motivation (Haimovitz et al., 2019). According to Landauer, resetting the system's memory frees memory for new information (Landauer, 1961). Therefore, intelligent processing is analogous to information erasing, which must decrease the temperature (O'Neill and Schoth, 2022) and increase neural flexibility.

The reversed Carnot cycle loops around a high entropy resting state (Gao et al., 2022), increasing the degrees of freedom (Deli and Kisvarday, 2020; Deli et al., 2021, 2022; Wissner-Gross and Freer, 2013) through optimism, confidence, and goal-directed and purposeful action (Ryan and Deci, 2017; Van Cappellen et al., 2018). Slow frequencies can access broader cortical areas (microstates), supporting associative representations (Machado & Cantilino, 2016; Tozzi et al., 2017) and adaptive strategies (Brockman et al., 2017; Pavani et al., 2016).

In line with the aforementioned slow oscillations, the resting-state temporal variability, i.e., high entropy, correlates with fluid intelligence (Yang et al., 2019), intellectual humility, and openness (Zmigrod et al., 2019). Brain entropy is positively associated with intelligence (Keshmiri, 2020; Wang, 2021), and creativity (Shi et al., 2019). Slowing down can be an awe moment, but it often takes work, learning, or struggle. For example, acceptance removes the emotional weight of suffering by turning it into confidence and wisdom (Huang et al., 2020b; Jans-Beken et al., 2019; Ng et al., 2020).

Optimism reinforces itself through a Bayesian process (Table II). For example, novelty (high surprise value) inflates reward expectations and dampens uncertainty (Cockburn et al., 2022), predisposing the endothermic cycle through the suitable allocation of attentional resources (Schoeller & Perlovsky, 2016). In addition, positive psychology recognizes the role of a supportive environment or a positive mind in achievement (Buckwalter, 2019; Schubert et al., 2019). The above results confirm positive emotions' pivotal role in meaning-making, social relationships (Du et al., 2019; Phan et al., 2019), self-reliance (Makarevskaya, 2018), and academic performance (Carmona-Halty et al., 2019).

Therefore, mental energy is the brain's structural quality (Dabaghian, 2019; Debatin, 2019; Dupree et al., 2019), ensuring the wisdom of the sage, the expertise of a doctor, a lawyer, or an expert. Thus, the thermodynamics of emotions can explain the compounded nature of attitude in long-term well-being (Chang et al., 2016; Pleeging et al., 2019). Therefore, mental progress and freedom of action might be fundamental psychological requirements for healthy mental function.

## The Role of Time in Cognition



The way energy interacts with matter is the basis of the "arrow of time." Its thermodynamic interpretation connects time to entropy production (Gaspard, 2005; Andrieux et al., 2007; Lucia & Grisolia, 2020; Roldán and Parrondo, 2010) and the loss of work potential. The healthy brain's irreversible resting activities' entropy production (Zanin et al., 2019) enhances creativity, novelty, beauty, and work potential (Fitness & Curtis, 2005). Therefore, in contrast to the arrow of time, the brain's irreversible activations (Zanin et al., 2019) "reverse" time's arrow.

Cognitive efficiency is the function of the distribution of brain network dynamics (Tomasi et al., 2017), where endothermic processes differ in their microscopic organization from exothermic ones. Endothermic activity economizes cognitive resources (Poldrack, 2015; Velasco et al., 2019). Better fractal power (the power-law exponent) in diverse cortical areas, such as gamma oscillations in the somatomotor cortex during states of enhanced vigilance, alpha waves in posterior zones with eyes open, and others (Bongers et al., 2020) boost performance (Manohar et al., 2018; Van Cappellen et al., 2018).

Gradually increasing mental energy permits wholesome emotional experiences (Deak et al., 2022), openness, and optimism. Therefore, emotional intelligence, a measure of mental power, is associated with intensive affective experiences. It gives the courage to take hold of opportunities and the capability to take advantage of them. However, happiness is not a state that can be permanently maintained; even occasional adversity, such as seeing a negative face, increases time perception (Gladhill et al., 2020). The physiological signature of the stress response is adaptive insofar as it allows for rapid and flexible action selection (Fadok et al., 2017), leading to a close connection between time perception and emotion. The relativity of time perception introduces an urgency or relaxation that produces powerful motivation and engenders a gradual mental evolution.

In physics, space and time are interconnected flexible fabrics that lead to time dilation via Lorentz's transformation. The spatiotemporal correlations of dynamic brain activities project space into a temporal manifold (Northoff et al., 2019; Tozzi et al., 2017): the temporal projection of a spatially sectioned environment (Tsao et al., 2018; Keppler, 2018). Thus, consciousness emerges from a topologically structured phenomenal space (Prentner 2019). The non-linearly changing biological and psychological needs modulate motivation between urgency and relaxation (Fang et al. 2018).

The present moment is a flexible fabric that stretches or contracts depending on personal psychology (Gladhill et al., 2020). Both awe and mortal danger slow the inner clock (Tozzi et al., 2017) via a subjective, arousal-dependent dilation of the present moment (Lubashevsky, 2018; Tsao et al., 2018; Xu et al., 2018) but parallels contrasting psychological, intellectual, and health consequences. Positive states induce relaxation, wisdom, and generosity due to the wealth of time, whereas the stress of negative emotions leads to impatience and impulsivity.

We have shown that the equivalence principle, that the laws of physics are the same everywhere, also applies to cognition. The universality of physical laws indicates the fundamental coherence of the natural world. The contrasting work production in material systems and the mind indicate their orthogonal relationship, which might provide a possible thermodynamic argument for intellect's evolutionary emergence. Living systems are highly efficient energy and entropy absorbers, an ability exponentially increasing during biological and technological evolution. Therefore, the second law of



thermodynamics facilitates complexity, intellect, and social advancement.

By carrying information about past experiences, visceral signals can provide rapid somatic feedback on the proper action selection process in a new situation, thereby acting as a secondary decision inducer (Nashiro et al., 2022). This kind of reinforcement exaggerates the original perception and leads to non-linear emotional regulation, which accelerates the decision process, particularly in stressful environmental conditions (fight, flight, freeze).

Despite a non-linear regulation, emotions oscillate around a neutral position (Northoff & Tumati, 2019), indicating the existence of an emotional set-point. As endothermy keeps body temperature within a specific range, emotion regulation is an individually, culturally prescribed mental optimum cognition. Without the ability to look under the hood, emotions serve mental equilibrium by adjusting neural circuits, including serotonergic circuits, in controlling cognitive function and mood (Lowry et al., 2009).

This way, emotions determine the perception and response. The immense power of emotions to influence physiology underlines the energy nature of emotional states (Ellard et al., 2017) (Figure 2). In this view, blushing, psychogenic shivering, or even perspiration during stress are part of psychological homeostasis. These thermoregulatory pathways release emotional tension to maintain cognitive constancy based on cultural, learned, genetic, and subjective-personal characteristics (Kolvoort et al., 2020; Wolff et al., 2019). Emotions are the fundamental forces of motivation and the master regulators of personal cognitive comfort.

#### Discussion and Conclusions

Life is a low entropy state maintained by homeostatic regulation occurring on many levels. In endotherms, cognitive self-regulation centered on the resting state sits at the top of this hierarchy, with emotions providing feedback on every aspect of bodily welfare and feedback to the brain's predictions. The emotional master regulation maintains a genetically, culturally, and personally determined cognitive comfort.

According to Conant and Ashby, "every good regulator of a system must be a model of that system" (1991). The ability to produce an intelligent (i.e., dynamic and responsive) feedback to a stimulus requires modeling the physical environment (Singer, 2021; Witkowski et al., 2022). Based on sensory input, the temporal brain internalises the physical laws, which provides the neural system with a fermionic organization (Deli, 2020a,b).

Entropy can quantify complexity, a fundamental property of conscious experience. Quantum systems give rise to classical outcomes, but the brain, a classical system, can produce quantum behavior. Perception, a closed, reversible, and probabilistic thermodynamic cycle, acts as a quantum system. This dichotomy may account for many puzzling features of the mind, such as unconscious, vs. conscious states, beliefs and uncertainty, context dependence, and cognitive constancy despite continuous mental evolution.

The varied brain activity profiles and multi-dimensional representations of emotions represent only two energy directions (up and down) of psychological spin. The endothermic cycle parallels up spin, whereas the exothermic cycle corresponds to down spin. The psychological spinor gives rise to hierarchic outcomes. Like the atomic structure, society is



hierarchic due to entanglement. Therefore, psychological spin has real, measurable, long-term consequences.

Nevertheless, the resting state's stability and evolution lends classical features. The energy input of attentional focus, arising from a positive environment, learning, or acceptance, ensures an endothermic cycle. In turn, future orientation is a significant factor in achievement, well-being, and intellect, inspiring novelty, future orientation, and creativity. The exothermic cycle disperses energy and entropy onto the environment through criticism, aggravation, or physical violence. Information accumulation lowers entropy and introduces reversible resting activations, which trigger repetitive thinking and remorse. Hormonal problems can cause psychological dysfunction and disease.

The orthogonal transformation of sensory information turns cognitive processes into a holographic, temporal organization based on memories, which helps to anticipate environmental changes. Consciousness is the awareness of being separate from the environment, which defines a separate, inner mental cosmos. The smallest unit of intellect is the first-person conscious experience, which is not available to anyone else.

The mind's self-referential nature (the inside, unique view of the individual) is a particle-like isolation that can explain some of the most intractable aspects of consciousness. The mind is both the observer and observee of the brain (Dennett, 2018). The fermionic mind hypothesis recognizes the temporal mind's separate, first-person view of the conscious experience, which can explain numerous puzzling features of the mind, which support some of the current theories in psychology, particularly positive psychology, such as the power of acceptance.

In addition, entanglement's contradictory tendency can be tested in psychology. For example, aggravation priming should result in adverse reactions to constructive ideas and suggestions (entanglement). Nevertheless, acceptance resolves contradictions, and happiness prevents them outright.

Understanding emotions as the fundamental forces of motivation can aid education, psychiatry, animal husbandry, and other fields. In addition, the thermodynamic study of emotions will inspire better Al. Computer simulations, such as the Blue Brain Project and psychological studies, can validate the hypothesis.

# Data Availability

Data sharing does not apply to this article as no datasets were generated or analyzed during the current study.

The authors have no competing interests to declare.

## References

- Alais, D, Blake, R. Binocular rivalry. Cambridge, Massachusetts: MIT Press; 2004.
- Alhussien, M. N., & Dang, A. K. (2020) Interaction between stress hormones and phagocytic cells and its effect on the



health status of dairy cows: A review. Veterinary world, 13(9), 1837–1848. <a href="https://doi.org/10.14202/vetworld.2020.1837-1848">https://doi.org/10.14202/vetworld.2020.1837-1848</a>.

- Al-Qazzaz, N.; Sabir, M.; Ali, S.; Ahmad, S.; Grammer, K. Electroencephalogram Profiles for Emotion Identification over the Brain Regions Using Spectral, Entropy and Temporal Biomarkers. Sensors 2019, 20, 59.
- Andrieux, D., Gaspard, P., Ciliberto, S., Garnier, N., Joubaud, S., and Petrosyan, A. (2007). Entropy production and time asymmetry in nonequilibrium fluctuations. Phys. Rev. Lett. 98:150601.
- Apazoglou, K., Küng, A. L., Cordera, P., et al. (2019). Rumination related activity in brain networks mediating attentional switching in euthymic bipolar patients. International Journal of Bipolar Disorders, 7, 3.
- Babaev, O. Piletti Chatain, C. and Krueger-Burg, D. "Inhibition in the amygdala anxiety circuitry," Exp Mol Med, vol. 50, no. 18, 2018.
- Bányai, M. et al., Stimulus complexity shapes response correlations in primary visual cortex. Proc. Natl. Acad. Sci. U.S.A. 116, 2723–2732 (2019).
- Basieva, I., Cervantes, V.H., Dzhafarov, E., & Khrennikov, A.Y. (2019). True contextuality beats direct influences in human decision making. Journal of experimental psychology. General.
- Bastos AM, Litvak V, Moran R, Bosman CA, Fries P, Friston KJ. A DCM study of spectral asymmetries in feedforward and feedback connections between visual areas V1 and V4 in the monkey. Neuroimage. 2015Mar;108:460-75. doi: 10.1016/j.neuroimage.2014.12.081. Epub 2015 Jan 10.
- Bau, David (1997). Numerical linear algebra. SIAM. p. 13. ISBN 978-0-89871-361-9.
- Bayne, T. (2009), Scholarpedia, 4(2):7414.
- Beall, A. and J. Tracy, "Motivational psychology: How distinct emotions facilitate fundamental motives," Social and Personality Psychology Compass, vol. 11, 2017.
- Bechler, C.J., Tormala, Z.L., & Rucker, D.D. (2019). Perceiving attitude change: How qualitative shifts augment change perception. Journal of Experimental Social Psychology.
- Beshai, S., Prentice, J., & Huang, V. (2018). Building Blocks of Emotional Flexibility: Trait Mindfulness and Self-Compassion Are Associated with Positive and Negative Mood Shifts. Mindfulness, 9, 939-948.
- Bongers, A., Flynn, A.B., & Northoff, G. (2020). Is learning scale-free? Chemistry learning increases EEG fractal power and changes the power law exponent. Neuroscience Research, 156, 165-177.
- Born, M. "Quantenmechanik der Stossvorgange.," Z. Phys., vol. 38, pp. 803-827, 1926.
- Brockman R, Ciarrochi J, Parker P, Kashdan T. Emotion regulation strategies in daily life: mindfulness, cognitive reappraisal and emotion suppression. Cogn Behav Ther. 2017;46(2):91–113.
- Buckwalter, W. Implicit attitudes and the ability argument. Philos Stud 176, 2961–2990 (2019).
   https://doi.org/10.1007/s11098-018-1159-7
- Busemeyer, J.R., & Wang, Z. (2015). What Is Quantum Cognition, and How Is It Applied to Psychology? Current Directions in Psychological Science, 24, 163 - 169.
- Carmona-Halty, M., Salanova, M., Llorens, S., & Schaufeli, W. (2019). How Psychological Capital Mediates Between Study—Related Positive Emotions and Academic Performance. Journal of Happiness Studies, 20, 605-617.
- Caruana, F., Gerbella, M., Avanzini, P. et al., Motor and emotional behaviours elicited by electrical stimulation of the



- human cingulate cortex, Brain, Volume 141, Issue 10, October 2018, Pages 3035-3051,
- Chang, H., & Olson, S. (2016). Examining Early Behavioral Persistence as a Dynamic Process: Correlates and Consequences Spanning Ages 3–10 Years. Journal of Abnormal Child Psychology, 44, 799-810.
- Chang, L.W., Gershman, S., & Cikara, M. (2019). Comparing value coding models of context-dependence in social choice. Journal of Experimental Social Psychology, 85, 103847.
- Chen, Y.-C., and Spence, C. (2017). Assessing the role of the 'unity assumption' on multisensory integration: a review. Front. Psychol. 8:445. DOI: 10.3389/fpsyg.2017.00445.
- Churchland, M. M. et al., Stimulus onset quenches neural variability: A widespread cortical phenomenon. Nat. Neurosci. 13, 369–378 (2010).
- Cockburn, J., Man, V., Cunningham, W.A., & O'Doherty, J.P. (2022). Novelty and uncertainty regulate the balance between exploration and exploitation through distinct mechanisms in the human brain. Neuron.
- Conant, R.C., & Ashby, W.R. (1970). Every Good Regulator of a System Must Be a Model of That System. International Journal of Systems Science, 1, 511-519.
- Contreras, A., Valiente, C., Heeren, A., & Bentall, R. (2020). A Temporal Network Approach to Paranoia: A Pilot Study.
   Frontiers in Psychology, 11.
- Cox, R.T. Of inference and inquiry, an essay in inductive logic. In Proceedings of the Maximum Entropy Formalism— First Maximized Entropy Workshop, Boston, MA, USA, 1979, pp. 119–168.
- Criscuolo, A., Schwartze, M., & Kotz, S.A. (2022). Cognition through the lens of a body-brain dynamic system. Trends
  in neurosciences.
- Dabaghian, Y. Through synapses to spatial memory maps via a topological model. Sci Rep 9, 572 (2019). <a href="https://doi.org/10.1038/s41598-018-36807-0">https://doi.org/10.1038/s41598-018-36807-0</a>
- Deak, A., Bodrogi, B., Orsi, G., Perlaki, G., & Bereczkei, T. (2022). Emotional Intelligence Not Only Can Make Us Feel
   Negative, but Can Provide Cognitive Resources to Regulate It Effectively: An fMRI Study. Frontiers in Psychology, 13.
- Debatin, T. (2019). A Revised Mental Energy Hypothesis of the g Factor in Light of Recent Neuroscience. Review of General Psychology, 23, 201—210.
- Deli, E. and Kisvarday, Z. (2020) The Thermodynamic Brain and the Evolution of Intellect: The Role of Mental Energy.
   Cognitive Neurodynamics, DOI: 10.1007/s11571-020-09637-y
- Deli, E., (2020.a) CAN THE FERMIONIC MIND HYPOTHESIS (FMH) EXPLAIN CONSCIOUSNESS? THE PHYSICS OF SELFHOOD. Activitas Nervosa Superior. DOI: 10.1007/s41470-020-00070-4.
- Deli, E., (2020.b) "THE THERMODYNAMIC IMPLICATIONS OF THE FERMIONIC MIND HYPOTHESIS (FMH)"
   Activitas Nervosa Superior, 62(3), 96-103. DOI: 10.1007/s41470-020-00074-0
- Deli, E., Peters, J., and Kisvarday, Z. (2021) The thermodynamics of cognition: A Mathematical Treatment,
   Computational and Structural Biotechnology Journal. <a href="https://doi.org/10.1016/j.csbj.2021.01.008">https://doi.org/10.1016/j.csbj.2021.01.008</a>
- Deli, É., Peters, J.F., & Kisvárday, Z.F. (2022). How the Brain Becomes the Mind: Can Thermodynamics Explain the Emergence and Nature of Emotions? Entropy, 24.
- Deli, E., Peters, J., and Tozzi, A. The Thermodynamic Analysis of Neural Computation. J Neurosci Clin Res 2018. 3:1.
- Deli, E., The Science of Consciousness: How a New Understanding of time and space infers the evolution of the mind.



Self-published Hungary/USA 2015.

- Dennett, DC. (2018) Facing up to the hard question of consciousness. Philosophical transactions of the Royal Society of London. Series B, Biological Sciences. 373(1755), 20170342.
- Don, J. Peters, S. Ramanna and A. Tozzi, "Topological view of flows inside the BOLD spontaneous activity of the human brain," Fron. Comput. Neurosci., no. <a href="https://doi.org/10.3389/fncom.2020.00034">https://doi.org/10.3389/fncom.2020.00034</a>, 2020.
- Du, J., An, Y., Ding, X., Zhang, Q., & Xu, W. (2019). State mindfulness and positive emotions in daily life: An upward spiral process. Personality and Individual Differences, 141, 57-61.
- Dupree, E.J., Goodwin, A., Darie, C., & Boolani, A. (2019). A Pilot Exploratory Proteomics Investigation of Mental Fatigue and Mental Energy. Advances in experimental medicine and biology, 1140, 601-611.
- Dureux, A., Zanini, A., & Everling, S. (2022). Perception of dynamic facial expressions activates a cortico-subcorticocerebellar network in marmosets. bioRxiv.
- Ellard, K.K., Barlow, D.H., Whitfield-Gabrieli, S.L., Gabrieli, J.D., & Deckersbach, T. (2017). Neural correlates of emotion acceptance vs worry or suppression in generalized anxiety disorder. Social Cognitive and Affective Neuroscience, 12, 1009 - 1021.
- Escobar, F.B., Velasco, C., Motoki, K., & Wang, Q. (2021). The temperature of emotions. PLoS ONE, 16.
- Esghaei, M.; Treue, S.; Vidyasagar, T. Dynamic coupling of oscillatory neural activity and its roles in visual attention. Trends Neurosci. 2022, 45, 323–335.
- Fadok, J., Krabbe, S., Markovic, M. et al. A competitive inhibitory circuit for selection of active and passive fear responses. Nature 542, 96–100 (2017).
- Fang, H., He, B., Fu, H. and et al., "A surprising source of self-motivation: prior competence frustration strengthens one's motivation to win in another competence supportive activity," Frontiers in Human Neuroscience, vol. 12, no. 314, 2018.
- Fang, H., He, B., Fu, H., Zhang, H., Mo, Z., & Meng, L. (2018). A surprising source of self-motivation: prior competence frustration strengthens one's motivation to win in another competencesupportive activity. Frontiers in Human Neuroscience, 12, 314.
- Farmer, C.G. (2020). Parental Care, Destabilizing Selection, and the Evolution of Tetrapod Endothermy. Physiology, 35
  3, 160-176.
- Festinger, L. A. (1954). Theory of social comparison processes. Human Relations, 7, 117–140.
- Fingelkurts, AA, Fingelkurts, AA. Present moment, past, and future: mental kaleidoscope. Front. Psychol. 2014. 5:395.
- Fioretti, M., Vostroknutov, A., & Coricelli, G. (2022). Dynamic Regret Avoidance. ERN: Discrete Regression & Qualitative Choice Models (Single) (Topic).
- Fitness, J. & Curtis, M. Emotional intelligence and the Trait Meta-Mood Scale: Relationships with empathy, attributional complexity, self-control, and responses to interpersonal conflict. E-Journal of Applied Psychology: Social section, 2005, 1(1), 50-62.
- Flechsenhar, A., Levine, S.M., & Bertsch, K. (2022). Threat induction biases processing of emotional expressions. Frontiers in Psychology.
- Fotouhi, B., & Rabbat, M.G. (2013). Dynamics of influence on hierarchical structures. Physical review. E, Statistical,



- non-linear, and soft matter physics, 88 2, 022105.
- Francisco: W.H. Freeman. ISBN 978-0-7167-2328-8.
- Friston, K., FitzGerald, T., Rigoli, F., Schwartenbeck, P., & Pezzulo, G. (2017). Active inference: A process theory.
   Neural Computation, 29, 1–49.
- Friston, K., Wiese, W., & Hobson, J. (2020). Sentience and the Origins of Consciousness: From Cartesian Duality to Markovian Monism. Entropy, 22.
- Fry, R., Physical Intelligence and Thermodynamic Computing. Entropy 2017, 19, 107.
- Gao, Z., Cui, X., Wan, W., Zheng, W., & Gu, Z. (2022). Long-range correlation analysis of high frequency prefrontal electroencephalogram oscillations for dynamic emotion recognition. Biomedical Signal Processing and Control.
- Gaspard, P. (2005). Brownian motion, dynamical randomness and irreversibility. N. J. Phys. 7:77. doi: 10.1088/1367-2630/7/1/077
- Gladhill, K.A., Mioni, G., & Wiener, M. (2022). Dissociable effects of emotional stimuli on electrophysiological indices of time and decision-making. PLOS ONE, 17.
- Glomb, K., Kringelbach, M., Deco, G., Hagmann, P., Pearson, J., & Atasoy, S. (2019). Functional harmonics reveal multi-dimensional basis functions underlying cortical organization. bioRxiv.
- Goldenberg, A., Garcia, D., Suri, G., Halperin, E., & Gross, J. (2017, August 17). The Psychology of Collective Emotions. <a href="https://doi.org/10.31219/osf.io/bc7e6">https://doi.org/10.31219/osf.io/bc7e6</a>
- Gottlieb, J., Oudeyer, PY. (2018). Towards a neuroscience of active sampling and curiosity. Nat Rev Neurosci 19, 758–770. <a href="https://doi.org/10.1038/s41583-018-0078-0">https://doi.org/10.1038/s41583-018-0078-0</a>
- Greene, T., Gelkopf, M., Fried, E., Robinaugh, D.J., & Pickman, L.L. (2019). Dynamic Network Analysis of Negative
   Emotions and DSM-5 Posttraumatic Stress Disorder Symptom Clusters During Conflict. Journal of traumatic stress.
- Grigg, G., Nowack, J., Bicudo, J., Bal, N.C., Woodward, H.N., & Seymour, R.S. (2021). Whole-body endothermy: ancient, homologous and widespread among the ancestors of mammals, birds and crocodylians. Biological Reviews, 97.
- Guterstam, A., Abdulkarim, Z., & Ehrsson, H. H. (2015). Illusory ownership of an invisible body reduces autonomic and subjective social anxiety responses. Scientific Reports, 5, 9831.
- Haimovitz, K., Dweck, C., & Walton, G.M. (2019). Preschoolers Find Ways to Resist Temptation After Learning That
   Willpower Can Be Energizing. Developmental science, e12905.
- Halassa MM, and Kastner S (2017) Thalamic functions in distributed cognitive control. Nat Neurosci 20:1669–1679.
- Hebb, D.O. The Organization of Behavior: A Neuropsychological Theory. New York, NY: John Wiley & Sons. 1949.
- Herzog, M.H., Drissi-Daoudi, L., & Doerig, A. (2020). All in Good Time: Long-Lasting Postdictive Effects Reveal Discrete Perception. Trends in Cognitive Sciences, 24, 826-837.
- Hesp, C., Smith, R., Parr, T., Allen, M., Friston, K., & Ramstead, M.J. (2021). Deeply Felt Affect: The Emergence of Valence in Deep Active Inference. Neural Computation, 33, 1-49.
- Hollis, F., van der Kooij, M. A., Zanoletti, O., Lozano, L., Cantó, C., & Sandi, C. (2015). Mitochondrial function in the brain links anxiety with social subordination. Proceedings of the National Academy of Sciences, 112(50), 15486— 15491.



- Hopkins, N., Regan, M., & Abell, J. (1997). On the context dependence of national stereotypes: Some Scottish data.
   British Journal of Social Psychology, 36(4), 553-563.
- Hua, J.P., Trull, T., Merrill, A., Myers, O.T., Straub, K.T., & Kerns, J. (2020). Daily-Life Negative Affect in Emotional Distress Disorders Associated with Altered Frontoinsular Emotion Regulation Activation and Cortical Gyrification.
   Cognitive Therapy and Research, 1—18.
- Huang, Y.; Wu, R.; Wu, J.; Yang, Q.; Zheng, S.; Wu, K. (2020.b) Psychological resilience, self-acceptance, perceived social support and their associations with mental health of incarcerated offenders in China. Asian J. Psychiatry, 52, 102166.
- Huang, Z., Zhang, J., Wu, J., Mashour, G. A., and Hudetz, A. G. (2020.a). Temporal circuit of macroscale dynamic brain activity supports human consciousness. Sci. Adv. 6, eaaz0087.
- Hughes, G., Desantis, A. and Waszak, F. "Attenuation of auditory N1 results from identity specific action-effect prediction," European Journal of Neuroscience, vol. 37, p. 1152–1158, 2013.
- Inagaki, T.K., & Eisenberger, N.I. (2013). Shared Neural Mechanisms Underlying Social Warmth and Physical Warmth. Psychological Science, 24, 2272 - 2280.
- Inagaki, T.K., Hazlett, L.I., & Andreescu, C. (2019). Naltrexone alters responses to social and physical warmth:
   implications for social bonding. Social Cognitive and Affective Neuroscience, 14, 471 479.
- Inzlicht M, Bartholow BD, Hirsh JB. Emotional foundations of cognitive control. Trends Cogn Sci. 2015, 19(3):126–132.
- Ishii, A., & Kawahata, Y. (2018). Opinion Dynamics Theory for Analysis of Consensus Formation and Division of Opinion on the Internet. ArXiv, abs/1812.11845.
- Jans-Beken, L., Jacobs N.,... & Johan Lataster (2019): Gratitude and health: An updated review, The Journal of Positive Psychology, DOI: 10.1080/17439760.2019.1651888.
- Jiang, W., Wu, J., Wang, G. and Zheng, H. "Forming Opinions via Trusted Friends: Time-Evolving Rating Prediction Using Fluid Dynamics," in IEEE Transactions on Computers, vol. 65, no. 4, pp. 1211-1224, 1 April 2016, doi: 10.1109/TC.2015.2444842.
- Jiang, Z., Hu, X., Wang, Z., & Jiang, X. (2019). Knowledge hiding as a barrier to thriving: The mediating role of psychological safety and moderating role of organizational cynicism. Journal of Organizational Behavior, 40, 800-818.
- Kao, F-C., Wang, SR. and Chang, Yj. Brainwaves Analysis of Positive and Negative Emotions. ISAA, 2015, (12): 1263–1266.
- Kataoka, N., Shima, Y., Nakajima, K., and Nakamura, K. (2020). A central master driver of psychosocial stress responses in the rat. Science 367, 1105–1112.
- Kekic, M., McClelland, J., Bartholdy, S., Chamali, R., Campbell, I. C., & Schmidt, U. Bad Things Come to Those Who
   Do Not Wait: Temporal Discounting Is Associated With Compulsive Overeating, Eating Disorder Psychopathology and
   Food Addiction. Frontiers in psychiatry, 2020, 10, 978. <a href="https://doi.org/10.3389/fpsyt.2019.00978">https://doi.org/10.3389/fpsyt.2019.00978</a>.
- Keppler, J. (2018). The role of the brain in conscious processes: A new way of looking at the neural correlates of consciousness. Frontiers in Psychology, 9, 1346.
- Keshmiri, S. (2020). Entropy and the Brain: An Overview. Entropy, 22.
   Shi, L., Beaty, R.E., Chen, Q., Sun, J., Wei, D., Yang, W., & Qiu, J. (2019). Brain Entropy is Associated with Divergent



Thinking. Cerebral cortex.

- Khan, A., Schmidt, L., & Chen, X. (2017). Cultural Neuroscience of Emotion: Toward a Developmental Framework.
   Psychology & Neuroscience, 10, 11–40.
- Khrennikov, A (2015) Quantum-like modeling of cognition. Frontiers in Physics, 3 (77) 1-77.
- Khrennikov, A. "Quantum-like modeling of cognition," Frontiers in Physics, vol. 3, no. 77, pp. 1-77, 2015.
- Kidd, C., & Hayden, B. Y. (2015). The Psychology and Neuroscience of Curiosity. Neuron, 88(3), 449-460.
- Kok, P. and Lange, M. "Prior expectations induce prestimulus sensory templates," PNAS, vol. 114, no. 39, p. 10473– 10478, 2017.
- Kolvoort, I. R., Wainio-Theberge, S., Wolff, A., & Northoff, G. (2020). Temporal integration as "common currency" of brain and self-scale-free activity in resting-state EEG correlates with temporal delay effects on self-relatedness. Human brain mapping, 41(15), 4355–4374. <a href="https://doi.org/10.1002/hbm.25129">https://doi.org/10.1002/hbm.25129</a>
- Kooij, D.T., Kanfer, R., Betts, M., & Rudolph, C.W. (2018). Future Time Perspective: A Systematic Review and Meta-Analysis. Journal of Applied Psychology, 103, 867–893.
- Koomen, R., Grueneisen, S. & Herrmann, E. Children Delay Gratification for Cooperative Ends. Psychological Science. 2020, 31. 095679761989420. 10.1177/0956797619894205
- Krause, S.M., & Bornholdt, S. (2013). Spin models as microfoundation of macroscopic market models. Physica Astatistical Mechanics and Its Applications, 392, 4048-4054.
- Kristoufek, L., & Vosvrda, M. (2018). Herding, minority game, market clearing and efficient markets in a simple spin model framework. Commun. Nonlinear Sci. Numer. Simul., 54, 148-155.
- Landauer, R. (1961). Irreversibility and heat generation in the computing process. IBM Journal of Research and Development, 5, 183–191.
- Landé, A. Unity in quantum theory. Found Phys 1, 191-202 (1971).
- Laws, B. (2019). The return of the suppressed: Exploring how emotional suppression reappears as violence and pain among male and female prisoners. Punishment & Society, 21, 560—577.
- León-Medina, F.J. (2019). Endogenous Changes in Public Opinion Dynamics. Journal of Artificial Societies and Social Simulation, 22.
- Li, J., Dou, K., Wang, Y., & Nie, Y. (2019). Why Awe Promotes Prosocial Behaviors? The Mediating Effects of Future Time Perspective and Self-Transcendence Meaning of Life. Frontiers in Psychology, 10.
- Li, M., & Dankowicz, H. (2018a). Impact of temporal network structures on the speed of consensus formation in opinion dynamics. ArXiv, abs/1804.03525.
- Li, X., Zhu, Z., Zhao, W., Sun, Y., Wen, D., Xie, Y., et al., (2018b) Decreased resting-state brain signal complexity in patients with mild cognitive impairment and Alzheimer's disease: a multiscale entropy analysis. Biomed. Opt. Express 9, 1916–1929.
- Libet B, Gleason CA, Wright EW, Pearl DK (1983) Time of conscious intention to act in relation to onset of cerebral activity (readiness-potential). The unconscious initiation of a freely voluntary act. Brain106:623–642.
- Libet, B., (1985) Unconscious cerebral initiative and the role of conscious will in voluntary action. The Behavioral and Brain Sciences. 8: 529 566.



- Lin, Y.-P. and Jung, T.-P., "Improving EEG-Based Emotion Classification Using Conditional Transfer Learning," Frontiers in Human Neuroscience, vol. 11, 2017. [Online].
  - Available: https://www.frontiersin.org/articles/10.3389/fnhum.2017.00334/full
- Lowry, C. A., Lightman, S. L., and Nutt, D. J. (2009). That warm fuzzy feeling: brain serotonergic neurons and the regulation of emotion. J. Psychopharmacol. 23, 392–400.
- Lubashevsky, I. "Psychophysical laws as reflection of mental space properties," arXiv, no. 1806.11077v1, 2018.
- Lucia, U., & Grisolia, G. (2020). Time & clocks: A thermodynamic approach. Results in physics, 16, 102977.
- Luck, S., Gaspelin, N., Folk, C., Remington, R. and Theeuwes, J. "Progress Toward Resolving the Attentional Capture Debate," Vis cogn., vol. 29, no. 1, pp. 1--21, 2021.
- Lugo, S.B., Deza-Araujo, Y.I., Collette, F., Vuilleumier, P., Klimecki, O.M., & Group, A.T. (2020). Exposure to negative socio-emotional events induces sustained alteration of resting-state brain networks in the elderly.
- Machado, L., Cantilino, A. (2016). A systematic review of the neural correlates of positive emotions. Revista Brasileira de Psiquiatria, 39, 172–9.18.
- Madden, C. J., & Morrison, S. F. (2019). Central nervous system circuits that control body temperature. Neuroscience letters, 696, 225–232.
- Magee, J. C., & Smith, P. K. (2013). The social distance theory of power. Personality and Social Psychology Review, 17, 158–186.
- Maglio, S. J., Trope, Y., & Liberman, N. (2013). Distance from a distance: psychological distance reduces sensitivity to any further psychological distance. J Experimental Psychology General, 142, 644–657.
- Makarevskaya, Y.E. (2018). Specificity Of The Structure Of The Intellect Of Socially Successful People.
   DOI:10.15405/EPSBS.2018.11.02.42
- Makey, G., Yavuz, Ö., Kesim, D. K., et al. (2019). Breaking crosstalk limits to dynamic holography using orthogonality
  of high dimensional random vectors. Nature Photonics, 13, 251–256.
- Manohar, S.G., Muhammed, K., Fallon, S.J. et al., motivation dynamically increases noise resistance by internal feedback during movement. Neuropsychologia, 2018, 1-11.
- McCraty, R., & Atkinson, M. (2014). Electrophysiology of intuition: Prestimulus responses in group and individual participants using a roulette paradigm. Global Advances in Health and Medicine, 3(2), 16–27.
- Moca, V. V., Nagy-Dabacan, A., Barzan, H., Muresan, R. C. Superlets: Time-frequency super-resolution using wavelet sets. bioRxiv [Preprint] (2019). <a href="https://doi.org/10.1101/583732">https://doi.org/10.1101/583732</a> (Accessed 22 July 2021).
- Moore, S.R., & Depue, R.A. Neurobehavioral foundation of environmental reactivity. Psychological Bulletin. 2016, 142, (2) 107–164.
- Morey, J. N., Boggero, I. A., Scott, A. B., & Segerstrom, S. C. (2015). Current Directions in Stress and Human Immune Function. Current opinion in psychology, 5, 13–17. <a href="https://doi.org/10.1016/j.copsyc.2015.03.007">https://doi.org/10.1016/j.copsyc.2015.03.007</a>
- Nashiro, Min, J., Yoo, K., Cho, H.J., Nasseri, C., Bachman, P. et al. (2022). Emotion Downregulation Targets
   Interoceptive Brain Regions While Emotion Upregulation Targets Other Affective Brain Regions. The Journal of Neuroscience, 42, 2973 2985.
- Ng, R., Allore, H. G., & Levy, B. R. (2020). Self-Acceptance and Interdependence Promote Longevity: Evidence From a



20-year Prospective Cohort Study. International journal of environmental research and public health, 17(16), 5980. https://doi.org/10.3390/ijerph17165980

- Northoff, G. (2018). Is Our Brain an Open or Closed System? Prediction Model of Brain and World-Brain Relation.
- Northoff, G., & Tumati, S. (2019). "Average is good, extremes are bad" Non-linear inverted U-shaped relationship between neural mechanisms and functionality of mental features. Neuroscience & Biobehavioral Reviews, 104, 11-25.
- Northoff, G., Wainio-Theberge, S., & Evers, K. (2019). Is temporospatial dynamics the "common currency" of brain and mind? In quest of "spatiotemporal neuroscience". Physics of Life Reviews.
- Nowack, J., Giroud, S., Arnold, W., & Ruf, T. (2017). Muscle Non-shivering Thermogenesis and Its Role in the Evolution of Endothermy. Frontiers in Physiology, 8.
- Nummenmaa, L., Glerean, E., Hari, R., & Hietanen, J.K. (2013). Bodily maps of emotions. Proceedings of the National Academy of Sciences, 111, 646 - 651.
- Nuno-Perez, A., Trusel, M., & Mameli, M. (2021). Stress undermines reward-guided cognitive performance through synaptic depression in the lateral habenula. Neuron. 109, (6) 947-956.
- O'Neill, J., & Schoth, A. (2022). The Mental Maxwell Relations: A Thermodynamic Allegory for Higher Brain Functions. Frontiers in Neuroscience.
- Park, H., & Blanke, O. (2019). Coupling Inner and Outer Body for Self-Consciousness. Trends in Cognitive Sciences, 23, 377-388.
- Pavani JB, Le Vigouroux S, Kop JL, Congard A, Dauvier B. Affect and Affect Regulation Strategies Reciprocally Influence Each Other in Daily Life: The Case of Positive Reappraisal, Problem-Focused Coping, Appreciation and Rumination. J Happiness Stud. 2016;17(5):2077–95.
- Peleg, Y.; Pnini, R.; Zaarur, E.; Hecht, E. (2010). Quantum Mechanics (2nd ed.). McGraw Hill.
- Peng, L., & Xie, T. (2016). Making similarity versus difference comparison affects perceptions after bicultural exposure
  and consumer reactions to culturally mixed products. Journal of CrossCultural Psychology., 47(10), 1380–1394.
- Peters, K., & Kashima, Y. (2015). A multimodal theory of affect diffusion. Psychological Bulletin, 141(5), 966–992.
- Phan, H.P., Ngu, B., Lin, R., Wang, H., Shih, J., & Shi, S. (2019). Predicting and enhancing students' positive emotions: An empirical study from a Taiwanese sociocultural context. Heliyon, 5.
- Picard, M., & McEwen, B. S. (2018). Psychological Stress and Mitochondria: A Systematic Review. Psychosomatic medicine, 80(2), 141–153.
- Picard, M., McEwen, B. S., Epel, E. S., & Sandi, C. (2018). An energetic view of stress: Focus on mitochondria. Frontiers in Neuroendocrinology, 49, 72–85.
- Piscopo D, Weible A, Rothbart MK, Posner MI, Niell CM. Changes in white matter in mice resulting from low frequency brain stimulation. Proc Natl Acad Sci USA. 2018, 115(27):6639–46.
- Pleeging, E., Burger, M. & van Exel, J. The Relations between Hope and Subjective Well-Being: a Literature Overview and Empirical Analysis. Applied Research Quality Life (2019). <a href="https://doi.org/10.1007/s11482-019-09802-4">https://doi.org/10.1007/s11482-019-09802-4</a>
- Poldrack, R. A. (2015). Is "efficiency" a useful concept in cognitive neuroscience? Developmental Cognitive Neuroscience, 11, 12–17. <a href="https://doi.org/10.1016/j.dcn.2014.06.001">https://doi.org/10.1016/j.dcn.2014.06.001</a>.
- Prentner, R. (2019). Consciousness and topologically structured spaces. Consciousness and Cognition, 70, 25–38.



- Roldán, É., and Parrondo, J. M. (2010). Estimating dissipation from single stationary trajectories. Phys. Rev. Lett. 105:150607. doi: 10.1103/PhysRevLett.105.150607
- Rosenzweig, E. S., Brock, J. H., Culbertson, M. D., et al. (2009). Extensive spinal decussation and bilateral termination of cervical corticospinal projections in rhesus monkeys. The Journal of Comparative Neurology, 513(2), 151–163.
- Rowe, A. D., & Fitness, J. (2018). Understanding the Role of Negative Emotions in Adult Learning and Achievement: A
   Social Functional Perspective. Behavioral sciences (Basel, Switzerland), 8(2), 27. <a href="https://doi.org/10.3390/bs8020027">https://doi.org/10.3390/bs8020027</a>
- Ruan, Y., Reis, H., Zareba, W., & Lane, R. (2020). Does suppressing negative emotion impair subsequent emotions?
   Two experience sampling studies. Motivation and Emotion, 44, 427-435.
- Ryan, R. M., and Deci, E. L. Self-Determination Theory: Basic Psychological Needs in Motivation Development and Wellness. New York, NY: Guilford Press 2017.
- Saarimäki, H. et al., Distributed affective space represents multiple emotion categories across the brain. bioRxiv. 2017, doi: <a href="http://dx.doi.org/10.1101/123521">http://dx.doi.org/10.1101/123521</a>
- Saarimäki, H., Gostopoulos, A., Jääskeläinen, I. P., et al., Discrete Neural Signatures of Basic Emotions. Cereb Cortex. 2016, 26(6):2563-2573.
- SAATY, T. L., & VARGAS, L. G. (2017). Origin of neural firing and synthesis in making comparisons. European Journal of Pure and Applied Mathematics, 10(4), 602–613.
- Salehi, S., & Taghiyareh, F. (2019). Introspective Agents in Opinion Formation Modeling to Predict Social Market. 2019
   5th International Conference on Web Research (ICWR), 28-34.
- Saxe, G.; Calderone, D.; Morales, L. Brain entropy and human intelligence: A resting-state fMRI study. PLoS ONE (2018), 13, e0191582.
- Schoeller, F., & Perlovsky, L.I. (2016). Aesthetic Chills: Knowledge-Acquisition, Meaning-Making, and Aesthetic Emotions. Frontiers in Psychology, 7.
- Schubert, T., Eloo, R., Scharfen, J., & Morina, N. (2019). How imagining personal future scenarios influences affect:
   Systematic review and meta-analysis. Clinical psychology review, 75, 101811.
- Sedighimornani N. (2019). Is Shame Managed Through Mind-Wandering?. Europe's journal of psychology, 15(4), 717–
   732
- Seebacher, F. (2020). Is Endothermy an Evolutionary By-Product? Trends in ecology & evolution, 35 6, 503-511.
- Selesnick, S. A., Piccinini, G.: Quantum-like Behavior without Quantum Physics II. A quantum-like model of neural network dynamics. Journal of Biological Physics 44, 501–538 (2018). DOI: 10.1007/s10867-018-9504-9
- Selye, H. Stress in health and disease. New York, NY: Butterworth, 1970.
- Shukuroglou, M., Roseman, L., Wall, M.B., Nutt, D.J., Kaelen, M., & Carhart-Harris, R.L. (2022). Changes in musicevoked emotion and ventral striatal functional connectivity after psilocybin therapy for depression. Journal of psychopharmacology, 2698811221125354.
- Singer, W. (2021). Recurrent dynamics in the cerebral cortex: Integration of sensory evidence with stored knowledge. PNAS, 118.
- Sîrbu, A., Loreto, V., Servedio, V.D., & Tria, F. (2017). Opinion dynamics: models, extensions and external
  effects. Participatory Sensing, Opinions and Collective Awareness.



- Stavrova, O., & Ehlebracht, D. (2019). The Cynical Genius Illusion: Exploring and Debunking Lay Beliefs About Cynicism and Competence. Personality & Social Psychology Bulletin, 45, 254—269.
- Stringer, C., Pachitariu, M., Steinmetz, N. et al. (2019). High-dimensional geometry of population responses in visual cortex. Nature 571, 361–365.
- Sugimura, K., Iwasa, Y., Kobayashi, R. et al. (2021). Association between long-range temporal correlations in intrinsic
   EEG activity and subjective sense of identity. Sci Rep 11, 422 <a href="https://doi.org/10.1038/s41598-020-79444-2">https://doi.org/10.1038/s41598-020-79444-2</a>
- Suhaimi, NS, Mountstephens, J., Teo, J., "EEG-Based Emotion Recognition: A State-of-the-Art Review of Current Trends and Opportunities," Computational Intelligence and Neuroscience, vol. 2020, Article ID 8875426, p19, 2020. <a href="https://doi.org/10.1155/2020/8875426">https://doi.org/10.1155/2020/8875426</a>
- Tomasi, D., Shokri-Kojori, E., & Volkow, N. (2017). Brain Network Dynamics Adhere to a Power Law. Frontiers in Neuroscience, 11.
- Tomasi, D., Wang, GJ., and Volkow, ND (2013). Energetic cost of brain functional connectivity. PNAS 110. 13642-47.
- Tong, F, Meng, M, Blake, R. Neural bases of binocular rivalry. Trends Cogn Sci. 2006; 10:502–511.
- Torres P, E. P., Torres, E. A., Hernández-Álvarez, M., & Yoo, S. G. (2020). EEG-Based BCI Emotion Recognition: A Survey. Sensors (Basel, Switzerland), 20(18), 5083. <a href="https://doi.org/10.3390/s20185083">https://doi.org/10.3390/s20185083</a>
- Tozzi, A., Peters, J. F., Fingelkurts, A. A., Fingelkurts, A. A., & Marijuán, P. C. (2017). Topodynamics of metastable brains. Physics of Life Reviews.
- Tozzi, A., Peters, J. F., Fingelkurts, A. A., Fingelkurts, A. A., & Marijuán, P. C. Topodynamics of metastable brains. Phy
   Life Rev. 2017, <a href="http://doi.org/10.1016/j.plrev.2017.03.001">http://doi.org/10.1016/j.plrev.2017.03.001</a>
- Trevisiol et al. (2017). Monitoring ATP dynamics in electrically active white matter tracts. eLife, 6, e24241.
- Tsao, A., Sugar, J., Lu, L., Wang, C., Knierim, J. J., Moser, M-B., & Moser, E. I. (2018). Integrating time from experience in the lateral entorhinal cortex. Nature, 561(7721), 57–62.
- Uithol, S. and Schurger, A. "Reckoning the moment of reckoning in spontaneous voluntary movement," PNAS, vol. 4, no. 113, p. 817–819, 2016.
- Van Berkel, L., Crandall, C. S., Eidelman, S., & Blanchar, J. C. (2015). Hierarchy, dominance, and deliberation egalitarian values require mental effort. Personality and Social Psychology Bulletin, 41, 1207–1222.
- Van Cappellen, P., Rice, E. L., Catalino, L. I., & Fredrickson, B. L. (2018). Positive affective processes underlie positive health behaviour change. Psychology & health, 33(1), 77–97.
- Vázquez, F., Saintier, N., & Pinasco, J.P. (2020). Role of voting intention in public opinion polarization. Physical review.
   E, 101 1-1, 012101.
- Velasco, G.G., Fernández, T., Silva-Pereyra, J., & Alcántara, V.R. (2019). Higher cognitive reserve is associated with better neural efficiency in the cognitive performance of young adults. An event-related potential study. bioRxiv.
- Vries, M.F. (2017). Down the Rabbit Hole of Shame. INSEAD Working Paper Series.
- Wang D. J., Jann K., Fan C., Qiao Y., Zang Y.-F., Lu H., et al., Neurophysiological basis of multiscale entropy of brain complexity and its relationship with functional connectivity. Front. Neurosci. 2018, 12:352.
- Wang, H., Kim, M., Normoyle, K.P., & Llano, D.A. (2016). Thermal Regulation of the Brain—An Anatomical and Physiological Review for Clinical Neuroscientists. Frontiers in Neuroscience, 9.



- Wang, Y.; Dai, Y.L.H.; Song, L. Social Media and Attitude Change: Information Booming Promote or Resist Persuasion? Front. Psychol. 2021, 12, 2433.
- Wang, Z. (2020). Brain Entropy Mapping in Healthy Aging and Alzheimer's Disease. Frontiers in Aging Neuroscience,
   12.
- Wang Z. The neurocognitive correlates of brain entropy estimated by resting state fMRI. Neuroimage.
   2021;232:117893.
- Wato, W., Kochiyama, T., Uono, S. et al. Amygdala activity related to perceived social support. Sci Rep 10, 2951 (2020).
- Watson, C. Kirkcaldie, M. and Paxinos, G., Gathering information—the sensory systems, Chapter 6 Pages 75-96 In The Brain, AP 2010.
- Wendt, A. Quantum Mind and Social Science. Unifying Physical and Social science. Unifying physical and social ontology, Cambridge: Cambridge University Press, 2015.
- Wiehler, A., Branzoli, F., Adanyeguh, I. et al. Curr. Biol. https://doi.org/10.1016/j.cub.2022.07.010 (2022).
- Wissner-Gross, A. D., and Freer, C. E. Causal Entropic Forces. Phys. Rev. Lett. 2013. 110:168702. doi: 10.1103/PhysRevLett.110.168702
- Witkowski, P.P., Park, S.A., & Boorman, E.D. (2022). Neural mechanisms of credit assignment for inferred relationships in a structured world. Neuron, 110, 2680-2690.e9.
- Wolff, A., Di Giovanni, D. A., Gómez-Pilar, J., Nakao, T., Huang, Z., Longtin, A., & Northoff, G. (2019). The temporal signature of self: Temporal measures of resting-state EEG predict self-consciousness. Human brain mapping, 40(3), 789–803.
- Xu, A. J., Schwarz Tsao, A., et al. (2018). Integrating time from experience in the lateral entorhinal cortex. Nature., 561, 57–62.
- Xu, AJ., & Schwarz, N. (2018) How One Thing Leads to Another: Spillover Effects of Behavioral Mind-Sets. Current Directions in Psychological Science. 27(1),51–55.
- Yang GR, Cole MW, Rajan K. How to study the neural mechanisms of multiple tasks. Curr Opin Behav Sci. 2019 Oct;29:134-143. doi: 10.1016/j.cobeha.2019.07.001.
- Yang, S., Zhao, Z., Cui, H., Zhang, T., Zhao, L., He, Z., Liu, H., Guo, L., Liu, T., Becker, B., Kendrick, K. M., & Jiang, X. (2019). Temporal Variability of Cortical Gyral-Sulcal Resting-state Functional Activity Correlates With Fluid Intelligence.
   Frontiers in neural circuits, 13, 36.
- Yang, X.; Li, L.; Yang, Q.; Wang, Y.; Wang, X.; Zou, Q.; et al., Spatial complexity of brain signal is altered in patients with generalized anxiety disorder. J. A\_ect. Disord. 2018, 246, 387–393.
- Yih, J., Uusberg, A., Taxer, J. L., & Gross, J. J. (2018). Better together: a unified perspective on appraisal and emotion regulation. Cognition & Emotion, 33, 41.
- Zanin, M., Güntekin, B., Aktürk, T., Hanoğlu, L., & Papo, D. (2019). Time Irreversibility of Resting-State Activity in the Healthy Brain and Pathology. Frontiers in Physiology, 10.
- Zent and Zhu, "A model simulation of the emotional contagion of netizens in the process of rumor refutation," Sci Rep, vol. 9, p. 14164, 2019.



- Zha, Q., Kou, G., Zhang, H., Liang, H., Chen, X., Li, C., & Dong, Y. (2021). Opinion dynamics in finance and business: a literature review and research opportunities. Financial Innovation, 6, 1-22.
- Zhang, Q., Sun, S., Zheng, X., & Liu, W. (2019). The Role of Cynicism and Personal Traits in the Organizational Political Climate and Sustainable Creativity. Sustainability, 11, 257.
- Zheng, J., Wang, R., Kong, W., & Zhang, J. (2022). A new patterns of self-organization activity of brain: neural energy coding. Information Sciences.
- Zhong, P., Wang, D., & Miao, C. (2019). EEG-Based Emotion Recognition Using Regularized Graph Neural Networks.
   ArXiv, abs/1907.07835.
- Zhou, W., & Chen, D. (2009). Binaral Rivalry between the Nostrils and in the Cortex. Current Biology, 19, 1561-1565.